
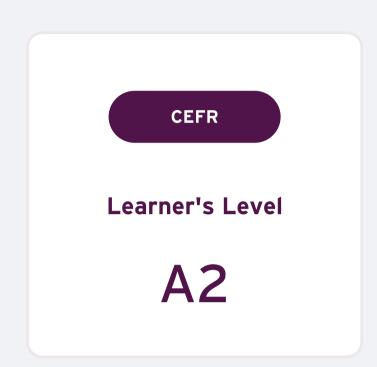
Sample lesson plan

Lesson Ordering Food in a Restaurant









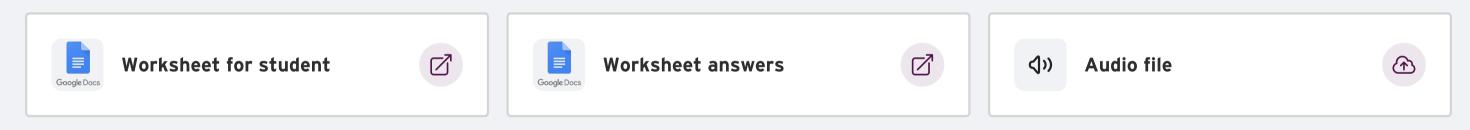
Lesson objectives

To practise making requests and ordering food in a restaurant setting.

Intended learning outcomes

By the end of the lesson, learners will be able to confidently make requests and order food in a restaurant, using key phrases correctly.

Resources



Equipment

Smartboard/Projector, Worksheet, Speakers

Warm-up (5 mins)

Lesson Procedure

Play a vocab circle game focusing on food.

- Start with a random student and ask them to name a food beginning with the letter A (e.g. 'apple').
- Go around the room, and have each student name a food beginning with the next letter of the alphabet.
- If a student can't think of one, they can ask classmates for help, or you can give a hint. For very tricky letters (Q, U, X, Z), you can offer to give them a food, and let them try another letter: A apple; B baked potato, banana; C cake, carrot; D dessert, duck; E egg; F fish, fruit; G garlic, grape; H hamburger, hot dog; I ice cream; J jam, juice; K kiwi fruit, ketchup; L lamb, lemon; M mango, meat; N nut, noodle; O oil, onion; P pasta, pea; Q quiche, quinoa; R rabbit, rice; S salad, sandwich; T toast, tomato; U udon noodles, upside-down cake; V vegetable, venison; W white bread, wing; X xiao long bao; Y yoghourt; Z ziti

Sample lesson plan

Pre-task Introduction (10 mins)

Lesson Procedure

- Explain that the topic of the lesson is 'Ordering food in a restaurant'.
- Ask students for phrases they or a server might use there at different stages (arriving and sitting down, ordering, getting the bill) and write key phrases they mention on the board.
- Consider adding the following useful phrases to the board, if they are not already included:

	Arriving and sitting down	Ordering	Getting the bill
Server	Welcome! How can I help you?	What would you like? What can I get you?	Would you like anything else?
Customer	Could I have a table for 1/2/3/4? Could I see a menu, please?	Could I have? I would / I'd like I'll have	Could I get the bill please?

- Ask students which phrases are used more than once in the example sentences:
 - Could I
 - would (you) like

Pre-task Practice (10 mins)

Lesson Procedure

- Distribute the practice dialogue (1st page of the worksheet)
- Allow learners to fill in the blanks in the dialogue in pairs.
- Monitor pair work closely to ensure learners understand the exercises. Be prepared to assist in clarifying key vocabulary where necessary.
- Ask students to read the dialogue, with each member of the pair playing one part.
- Ask students if they have any questions about the dialogue.

Teaching Suggestion

Variations:

• Show a video of a restaurant scene from a movie or TV show



Sample lesson plan

Task (15 mins)

Lesson Procedure

Task

- Hand out the role-play instructions and menus (2nd and 3rd pages of the worksheet)
- Put students in groups. Each group role-plays a restaurant scenario, following the role-play instructions. One learner should be the server, and the others should be customers.
- Have students switch roles and role-play again, so the server gets to be a customer.
- Circulate around the room, noting specific phrases that need further practice.

Report

- Ask several groups to perform their restaurant scenario for the class
- Ask the class:
- Was it harder to be a server or a customer? Why?
- Did you have any misunderstandings or questions?

Teaching Suggestion

For greater challenge:

- Provide menus from local restaurants
- Have learners make their orders more complicated by asking for changes to the items on the menu.

For greater support:

• Provide/project the model dialogue or key phrases

Variations:

• Print and cut out pictures of food from the menus for the servers to bring to the table

Language review (5 mins)

Lesson Procedure

- Provide feedback on their use of key phrases, correcting common errors.
- Review the goals and outcomes of the lesson: learners will be able to confidently make requests and order food in a restaurant.